
**Screens** » Floor Screens




Collections: Inala

Applications: Screens & Partitions



**Screens** » Floor Screens



Inala Freestanding Screen Foot Detail



**Screens** » Floor Screens

Elevate your space with the Inala Freestanding Screen—a sanctuary of style, substance, and serenity.

- ✓ Acoustic ✓ Absorbs Noise ✓ Bleach Cleanable
- ✓ Easy Clean ✓ Easy Install

#### Description

Whether you're setting up a cozy nook in your bustling office or carving out a quiet corner in a busy classroom, the Inala Freestanding Screen is your ticket to tranquility. Beyond its aesthetic appeal, the Inala Freestanding Floor Screen offers practical benefits that enhance your everyday experience. Its sleek design not only adds visual appeal to your space but also serves as a versatile partition, effortlessly dividing and defining areas without compromising on openness.

Standing tall at 69.8 inches and boasting a width of 42.1 inches, it's your ultimate retreat from the chaos of everyday life. Crafted with care from two layers of high quality PET, and featuring a powder-coated base for stability, this screen is as sturdy as it is stylish. With a depth of just 1 inch, it seamlessly blends into any space without overwhelming it.

Indulge in the art of personalization with a choice of 64 func.y PET colors, from soothing neutrals to eye-catching pops and architectural finishes. And for that extra touch of flair, choose from our selection of 12 powder coats to tailor your Inala Freestanding Screen to match your vibe perfectly.

With the Inala Freestanding Floor Screen, you're not just creating a space—you're crafting your ideal environment where focus and tranquility reign supreme.

### Composition

Density 0.5 lb/ft<sup>2</sup> 2.4 kg/m<sup>2</sup>

### Sustainability

func. PET panels are made from 100% recyclable materials.

- 60% post-consumer recycled PET bottles.
- 35% pre-consumer recycled content from PET chips
- 5% bio-based Polylactic Acid (PLA)
- Accessories: Steel + PET insert/liner with powder coat finish



**Screens** » Floor Screens

PET Colours	Standard Finishes:
	30 Solid Colors: Bark, Brick, Cadet, Chambray, Cobalt, Ecru, Elderberry, Fossil, Frost, Grass, Greige, Ivory, Linen, Malachite, Mandarin, Meadow, Midnight, Ochre, Olive, Parchment, Pebble, Pewter, Saffron, Sky, Slate, Smoke, Storm, Sunshine, Tar, Twilight.
	4 Timber Prints: Eucalyptus, Iron bark, Merbau, Spotted Gum.
	Premium Finishes:
	<b>12 Premium Wood Prints: A</b> ustralian Walnut, Cherry, Claro Walnut, Euro Beech, Knotty Pine, Lace Wood, Maple, Palm Wood, Poplar, Redwood, Rustic Walnut, White Oak.
	18 Premium Material Prints: Concrete Cast, Concrete Polished, Concrete Dark Tint, Raku Bone, Raku Luster, Raku Jade, Shale Light, Shale Medium, Shale Dark, Terracotta Sun Bleached, Terracotta Mission, Terracotta Antique, Terrazzo Light, Terrazzo Medium, Terrazzo Dark, Travertine Light, Travertine Medium, Travertine Dark.
Powder Coat	Anodized Silver, Bengal White, Denim, Fern, Gunmetal, LT Grey, Marigold, Matte Black, Spice, Tango, Teal, Terracotta
Dimensions	42" (1067mm) w x 70" (1772mm) h x 1" (25mm) D
Fire Rating	ASTM-E84 – Class A classification AS ISO 9705 – 2003 – Group 1 classification EN-13501 – B-s2-d0 classification
Made In	USA
Lead Time	4-6 weeks
Inclusions	Hardware to suit size selected
Assembly & Delivery	Flat pack delivery, minimal assembly required.  See installation instructions for detail.



**Screens** » Floor Screens

Suggested Installation	Go to Technical Documents and download the Installation Guide for more details.
Care Instructions	Dab func. with a damp clean cloth and mild solution of liquid detergent and warm water. Repeat using only clean water, then pat dry with a lint free cloth.
	For difficult stains, use a solution of household bleach (10% bleach / 90% water).
	To remove the bleach, repeat using a clean, water dampened cloth, then pat dry.
	Always test in an inconspicuous area first and if you don't see the expected results, contact us.
Warranty	5-year warranty.
Additional Comments	To see how vivid the colors truly are, it's easy to request a sample through the "Request information" button on this page, or you can ask for one from your local sales guru
How to Specify	1. Select Size 2. Select PET Color 3. Select Powder Coat Finish for Base



**Screens** » Floor Screens

### **Colour & Finish Options**

### func solid colors






**Screens** » Floor Screens



### func timber print




### func premium material



**Screens** » Floor Screens



### func premium wood



**Screens** » Floor Screens

### func powdercoat

